
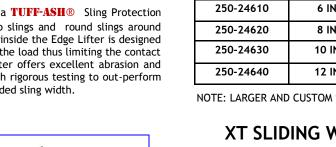
winch lines **Fall Protection** SHLEY HOISTS Rigging Hardware Alloy Chain Slings Quality Lifting Products SLING INC

TUFF-ASH® Sling Protection Products




HP - HIGH PERFORMANCE EDGE LIFTER is a TUFF-ASH® Sling Protection Product that is designed for use with web slings and round slings around corners and edges. The blocking material inside the Edge Lifter is designed to lift the sling up and around the edge of the load thus limiting the contact of the sling with the edge. The Edge Lifter offers excellent abrasion and cut resistance and has been proven through rigorous testing to out-perform similar products. Do not exceed recommended sling width.





XT - EXTRA TUFF SLIDING WEAR SLEEVE is a TUFF-ASH® Sling Protection Product that offers excellent abrasion resistance for web slings and round slings. The XT is offered with or without the "quick attach" 1" heavy duty hook and loop side opening. Our XT pad is manufactured with our heavy duty textured webbing and packed with additional web to create three layers of protection on each side. The XT is truly one of the best abrasion and wear protection sleeves on the market.



HD - FELT SLIDING WEAR SLEEVE is a TUFF-ASH® Sling Protection Product that is manufactured from our high density, 3/8" thick, industrial synthetic felt. The HD is offered with or without the "quick attach" 1" heavy duty hook and loop side opening. The HD offers excellent abrasion resistance.

HP EDGE LIFTER

PART NUMBER	FOR SLING WIDTH	SLEEVE WIDTH APPROX.
250-24590	2 INCH	6 INCH
250-24595	3 INCH	7 INCH
250-24600	4 INCH	8 INCH
250-24605	5 INCH	9 INCH
250-24610	6 INCH	10 INCH
250-24620	8 INCH	12 INCH
250-24630	10 INCH	14 INCH
250-24640	12 INCH	16 INCH

NOTE: LARGER AND CUSTOM SIZES ARE ALSO AVAILABLE.

XT SLIDING WEAR SLEEVE

XT PART NUMBER	XTQ PART NUMBER	OUTSIDE SLEEVE WIDTH
200-24265	200-24300	4 INCH
200-24270	200-24350	5 INCH
200-24275	200-24400	6 INCH
200-24285	200-24500	8 INCH
200-24290	200-24600	10 INCH

NOTE: SLEEVES ARE SOLD BY THE FOOT. LARGER AND CUSTOM SIZES ARE ALSO AVAILABLE.

HD FELT SLIDING WEAR SLEEVE

HD PART NUMBER	HDQ PART NUMBER	OUTSIDE SLEEVE WIDTH
200-24165	200-24210	4 INCH
200-24170	200-24220	5 INCH
200-24175	200-24230	6 INCH
200-24180	200-24240	7 INCH
200-24185	200-24250	8 INCH
200-24190	200-24260	10 INCH
200-24200	200-24262	12 INCH

NOTE: SLEEVES ARE SOLD BY THE FOOT. LARGER AND CUSTOM SIZES ARE ALSO AVAILABLE.



NT - NYLON TUFF SLIDING WEAR SLEEVE is a **TUFF-ASH®** Sling Protection Product that offers good abrasion resistance for web slings and round slings. The NT is manufactured using our nylon sling webbing and is also offered with the "quick attach" 1" heavy duty hook and loop side opening.

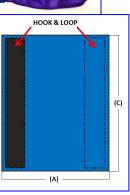
NT NYLON SLIDING WEAR SLEEVE

NT PART NUMBER	NTQ PART NUMBER	OUTSIDE SLEEVE WIDTH
200-24065	200-24110	4 INCH
200-24070	200-24120	5 INCH
200-24075	200-24130	6 INCH
200-24085	200-24150	8 INCH
200-24090	200-24160	10 INCH
200-24092	200-24162	12 INCH

NOTE: SLEEVES ARE SOLD BY THE FOOT. LARGER AND CUSTOM SIZES ARE ALSO AVAILABLE.



TQ - TUBULAR QUICK SLEEVE is a **TUFF-ASH**® Sling Protection Product that is designed for use with round slings or synthetic rope slings. The TQ can be used as a wear sleeve to protect against abrasion or it can be used to create a eye and eye round sling from an endless round sling. The TQ is offered with our "quick attach" 1" heavy duty hook and loop side opening.



TQ TUBULAR QUICK WEAR SLEEVE

PART NUMBER	SLEEVE WIDTH OPEN (A)	*APPROXIMATE INSIDE DIAMETER
200-24740	6 INCH	1-1/8"
200-24780	8 INCH	1-3/4"
200-24800	10 INCH	2-1/2"
200-24820	12 INCH	3-1/4"
200-24840	16 INCH	4-1/4"
200-24860	20 INCH	5-1/2"

*APPROXIMATE INSIDE DIAMETER OF PAD WHEN CLOSED. NOTE: SLEEVES ARE SOLD BY THE FOOT (C). LARGER AND CUSTOM SIZES ARE ALSO AVAILABLE.

BODY WRAP & EYE WRAPS

TUFF-ASH® Products (Add-ons)

EDGE WRAP & EYE GUARD









*TUFF-ASH ADD-ONS LIKE TEXTURIZED NYLON CAN BE ADDED TO A SLING TO HELP PROTECT THE LOAD BEARING FIBERS FROM DAMAGE DUE TO ABRASIVE SURFACES AND SNAGGING. OTHER TYPES OF MATERIALS ARE AVAILABLE BASED ON THE APPLICATION.

WARNING!

All Wear Sleeves and Edge Lifters should be carefully selected based on the type and weight of the load to be lifted. The size, shape, and type of material, as well as proper alignment is critical for the Wear Sleeves and/or Edge Lifters to perform properly. Failure to use the correct size, shape, type of material and proper alignment may result in sling failure which could cause serious injury or death. Always inspect slings, Wear Sleeves and Edge Lifters for damage before, during and after every lift. For more information refer to the TUFF-ASH® Sling Protection Product Bulletin.

To order TUFF-ASH® products please call any of our locations below

 ATLANTA, GA
 CHARLOTTE, NC
 CHATTANOOGA, TN
 COLUMBUS, MS
 KNOXVILLE, TN
 NASHVILLE, TN

 404-691-2604
 704-347-0071
 423-867-9380
 662-328-4040
 865-675-1225
 615-259-5121